INSTALLATION AND ROUGH-IN INFORMATION

IMPORTANT - This sheet MUST accompany each Installation Drawing

IMPORTANT: Echo[®] / Vantage[™] or Echo[®] Plus / Vantage[™] Plus Pedicure Chairs MUST be installed by a licensed electrician and a licensed plumber in accordance with all national, state and local codes/regulations.

IMPORTANT: Special Installation Requirements Pertaining To The State of Wisconsin

Gravity Drain

Pedicure chairs installed in this manner (Gravity Drain) MUST be treated like a bathtub installation and connect directly to the fixture trap most likely below the floor. Approved couplings (i.e. Fernco or Clamp All) may be utilized.

Pump Discharge

The pump discharge MUST terminate into an approved receptor with an air break. An air gap is not required.

- Upper dimensions are in inches, lower dimensions [] are in centimeters.
- DEPENDING ON THE USE OF MANICURE TRAYS, THE EXACT DISTANCE BETWEEN PEDICURE CHAIRS WILL VARY GREATLY. THIS MUST BE DISCUSSED PRIOR TO INSTALLATION TO ENSURE ADEQUATE WORKING SPACE. A cup holder on the right side (as one sits in the chair) is standard on the Echo. There is no cup holder on a Standard Vantage. Please contact Continuum Footspas if additional information is required.

• IMPORTANT! PLEASE DISCUSS CURVED PANELS WITH CUSTOMERS

When replacing pedicure chairs, the curved plastic panels that are standard on most Continuum models may NOT cover existing connections beneath older pedicure chairs. Concealment Panels that extend to the floor will address this issue.

Curved Concealment Panels that extend to the floor MUST be specified AT TIME OF ORDERING.

- Electrical Requirements: One (1) dedicated 15 amp, GFCI protected wall outlet/circuit per unit located within two (2) feet of the rear of the pedicure chair. (Actual draw is 5 amps) Each pedicure chair will be supplied with a standard four (4) foot grounded power cord. If utilizing an in-floor electrical box (EB), position box underneath curved plastic shrouds centered between H/C water inlets.
- Water Supply: One (1) each 1/2" hot and cold water supply. Locate shut-offs on the wall behind the pedicure chair (suggested range 4" to 12" apart on center, 4" to 8" A.F.F. (above finished floor) or may be roughed in through the floor as noted on Drawing #3. Provide 1/2" shut off valves and 1/2" MPT connections.
- Installation of optional drain pump MUST be noted on original customer order. Drain pump MUST be factory installed.
- If wall drain is utilized, 3/4" ID MPT should be installed. Suggested location is centered between Hot and Cold water supply inlets, 4" to 8" A.F.F. Use <u>3/4" ID hose to connect pedicure chair to wall drain.</u>

SPECIAL INFORMATION REGARDING GRAVITY DRAIN INSTALLATIONS

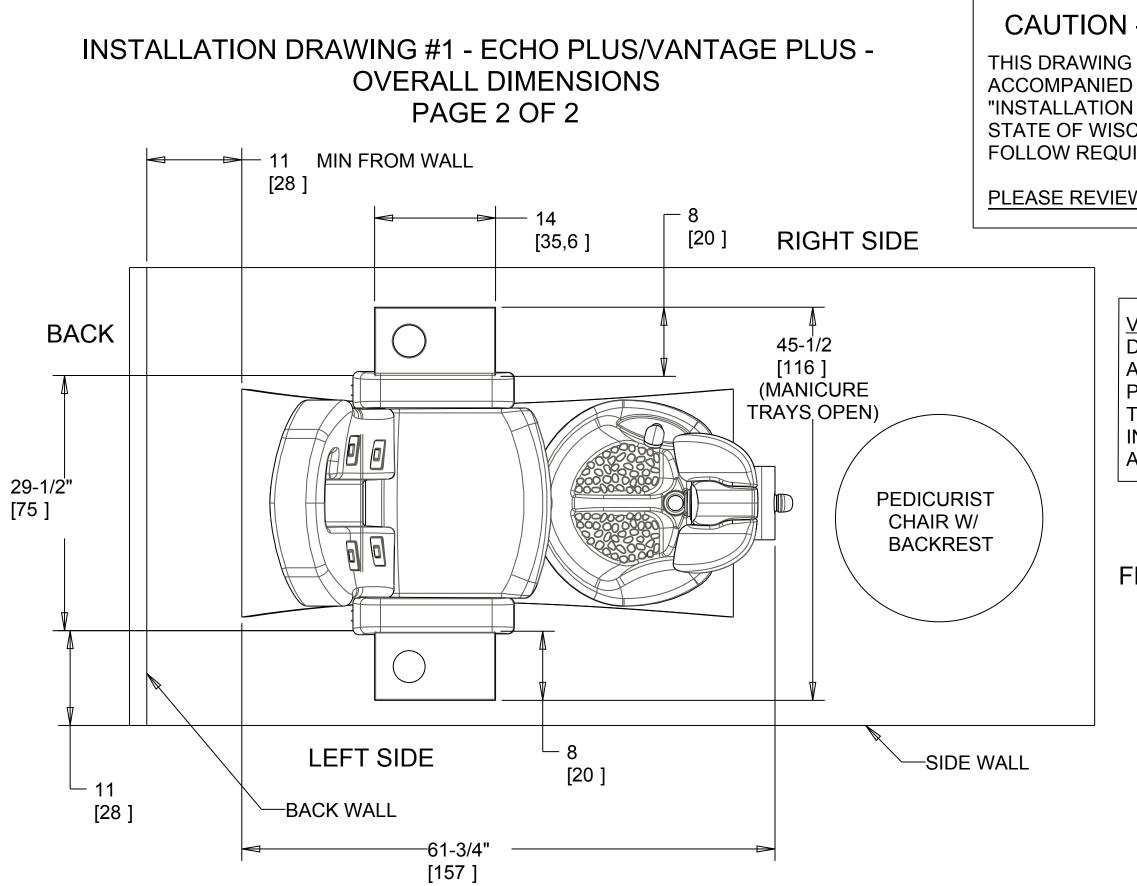
- Always check with local plumbing inspectors for possible special requirements pertaining to pedicure chairs.
- Gravity drain is always preferred. If drain pump is NOT required, unit should be ordered WITHOUT drain pump.
- For gravity drain installations, refer to Plumbing Rough-In Drawing #3. If an air gap is required, also refer to Drawing #4.
- Gravity drain: Basin outlet is 1-1/2" female PVC. Rough-in: 3" minimum Hub Drain is recommended, 2" A.F.F.
- With **Standard Through Floor Installation**, it is recommended both H/C supply lines be located in the back portion of the spa (see Drawing #3). Electrical box may be centered between supply lines. Attempting to locate supply lines near the hub drain is possible but difficult due to space constraints, consequently it is NOT recommended. However, if supply lines are located in front, they remain 3.5" left and right of C/L and 7" back from C/L of hub drain.



CONTINUUM FOOTSPAS MODEL: Echo[®] / Vantage[™] or Echo[®] Plus / Vantage[™] Plus PH - 877-255-3030 SALONPEDICURESPAS.COM

Page 1 of 2

April, 2012



LEGEND: UPPER DIMENSIONS ARE IN INCHES LOWER DIMENSIONS { } ARE IN CENTIMETERS

CAUTION - EXTREMELY IMPORTANT

THIS DRAWING IS <u>NOT</u> COMPLETE UNLESS ACCOMPANIED BY "PAGE 1 OF 2" ENTITLED: "INSTALLATION AND ROUGH-IN INFORMATION". STATE OF WISCONSIN INSTALLATIONS <u>MUST</u> FOLLOW REQUIREMENTS AS NOTED ON "PAGE 1 OF 2".

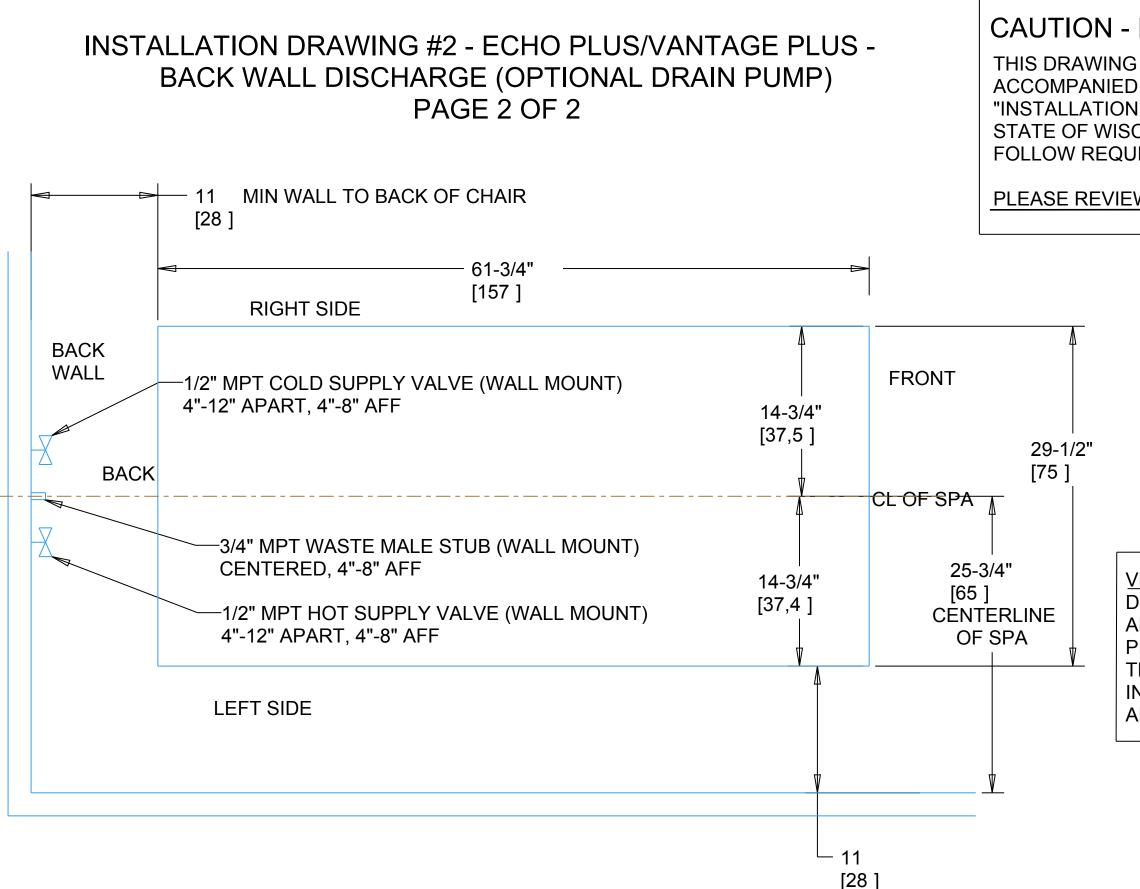
PLEASE REVIEW ALL INFORMATION CAREFULLY.

VERY IMPORTANT DEPENDING ON USE OF MANICURE TRAYS AND/OR CARTS, THE DISTANCE BETWEEN PEDICURE CHAIRS CAN VARY GREATLY. THIS MUST BE DISCUSSED PRIOR TO INSTALLATION IN ORDER TO ENSURE ADEQUATE WORKING SPACE.

FRONT

(MARCH, 2012)

CONTINUUM FOOTSPAS MODEL: ECHO[™] PLUS/VANTAGE[™] PLUS PH - 877-255-3030 WWW.CONTINUUMFOOTSPAS.COM



LEGEND: UPPER DIMENSIONS ARE IN INCHES LOWER DIMENSIONS [] ARE IN CENTIMETERS

CAUTION - EXTREMELY IMPORTANT

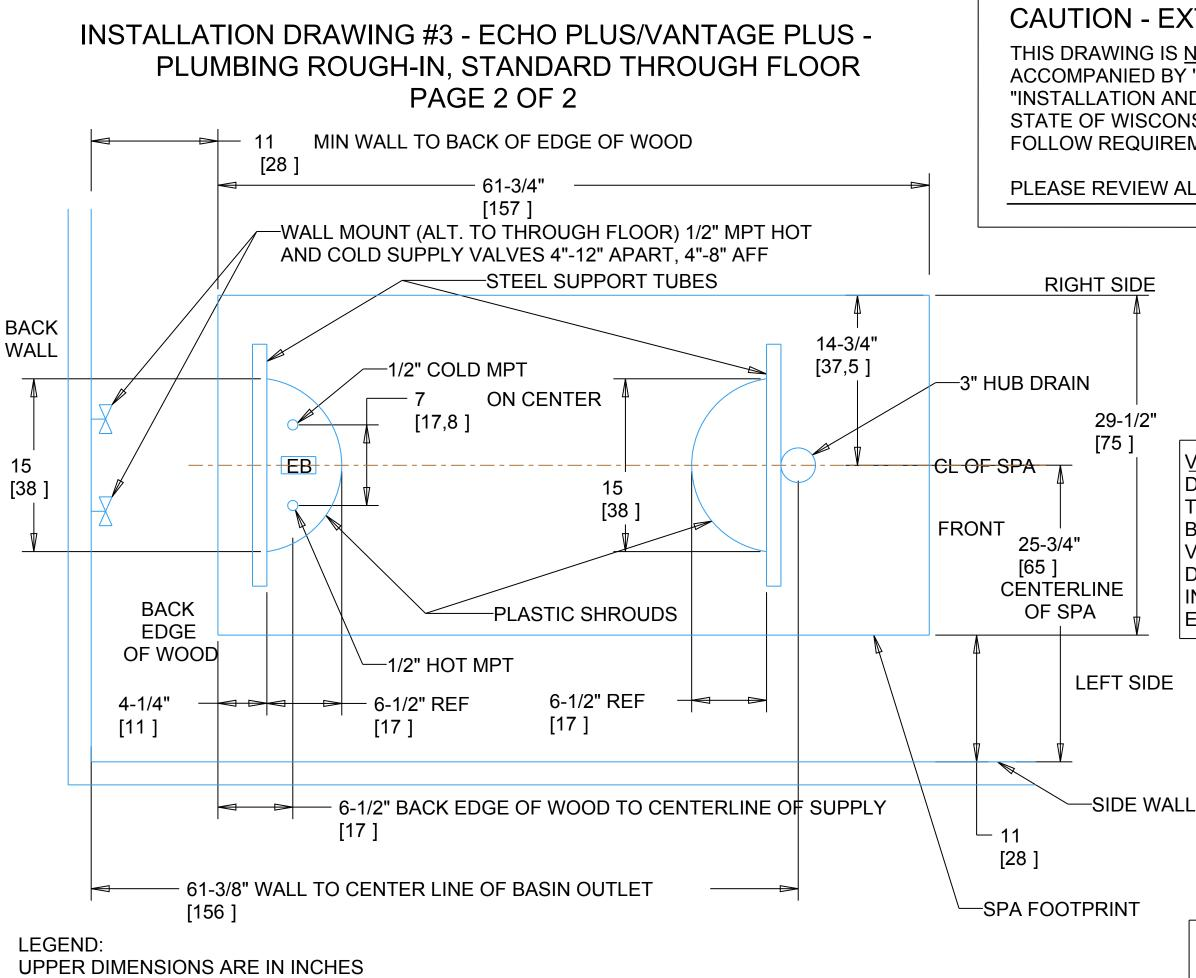
THIS DRAWING IS <u>NOT</u> COMPLETE UNLESS ACCOMPANIED BY "PAGE 1 OF 2" ENTITLED: "INSTALLATION AND ROUGH-IN INFORMATION". STATE OF WISCONSIN INSTALLATIONS <u>MUST</u> FOLLOW REQUIREMENTS AS NOTED ON "PAGE 1 OF 2".

PLEASE REVIEW ALL INFORMATION CAREFULLY.

VERY IMPORTANT DEPENDING ON USE OF MANICURE TRAYS AND/OR CARTS, THE DISTANCE BETWEEN PEDICURE CHAIRS CAN VARY GREATLY. THIS MUST BE DISCUSSED PRIOR TO INSTALLATION IN ORDER TO ENSURE ADEQUATE WORKING SPACE.

(MARCH, 2012)

CONTINUUM FOOTSPAS MODEL: ECHO[™] PLUS/VANTAGE[™] PLUS PH - 877-255-3030 WWW.CONTINUUMFOOTSPAS.COM



LOWER DIMENSIONS { } ARE IN CENTIMETERS

CAUTION - EXTREMELY IMPORTANT

THIS DRAWING IS NOT COMPLETE UNLESS ACCOMPANIED BY "PAGE 1 OF 2" ENTITLED: "INSTALLATION AND ROUGH-IN INFORMATION". STATE OF WISCONSIN INSTALLATIONS MUST FOLLOW REQUIREMENTS AS NOTED ON "PAGE 1 OF 2".

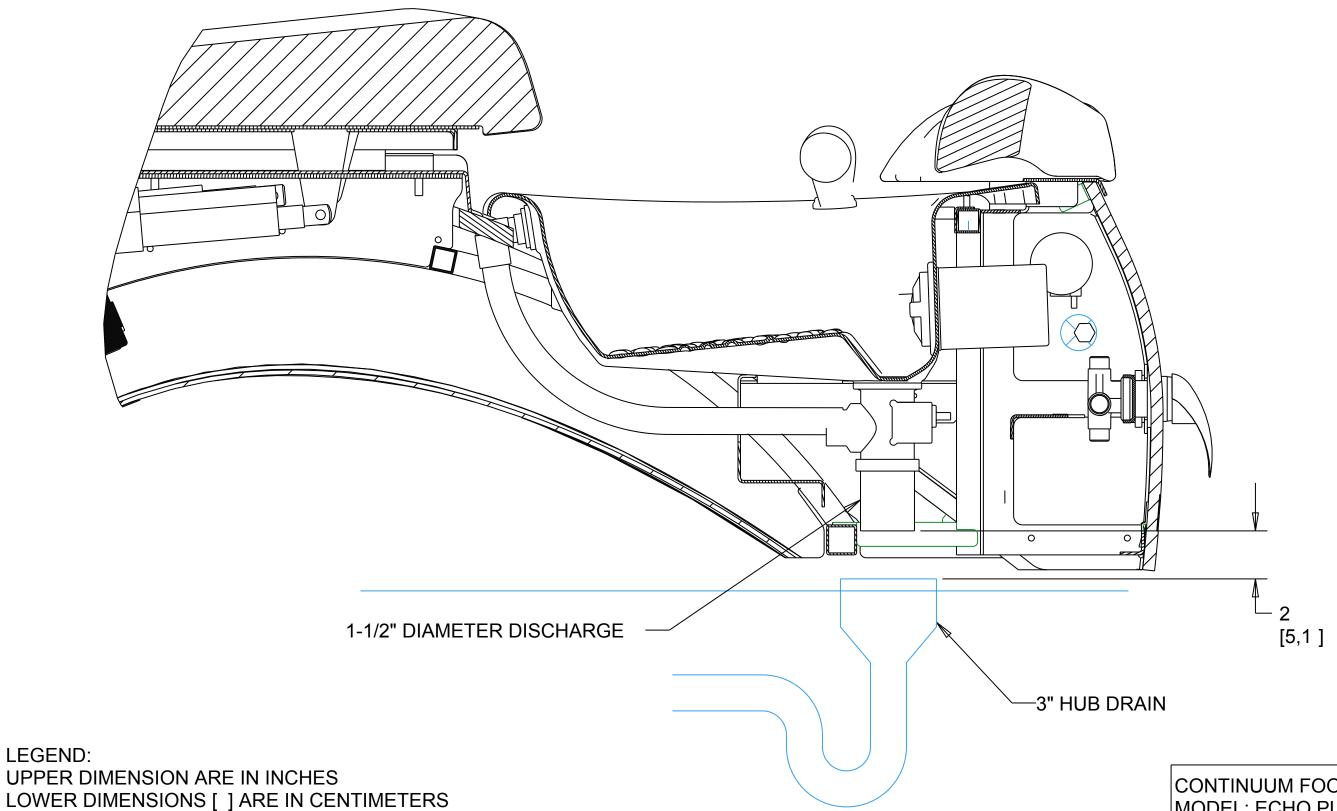
PLEASE REVIEW ALL INFORMATION CAREFULLY.

VERY IMPORTANT DEPENDING ON USE OF MANICURE TRAYS AND/OR CARTS, THE DISTANCE **BETWEEN PEDICURE CHAIRS CAN** VARY GREATLY.THIS MUST BE DISCUSSED PRIOR TO INSTALLATION IN ORDER TO ENSURE ADEQUATE WORKING SPACE.

(MARCH, 2012)

CONTINUUM FOOTSPAS MODEL: ECHO[™] PLUS/VANTAGE[™] PLUS PH - 877-255-3030 WWW.CONTINUUMFOOTSPAS.COM

INSTALLATION DRAWING #4 - ECHO PLUS/VANTAGE PLUS-INDIRECT WASTE RECEPTOR (IF AIR GAP IS REQUIRED BY LOCAL CODE) PAGE 2 OF 2



CONTINUUM FOOTSPAS MODEL: ECHO PLUS[™]/VANTAGE PLUS [™] PH - 877-255-3030 WWW.CONTINUUMFOOTSPAS.COM

(MARCH, 2012)